VANMOOF

# **A5 Rear Rack**

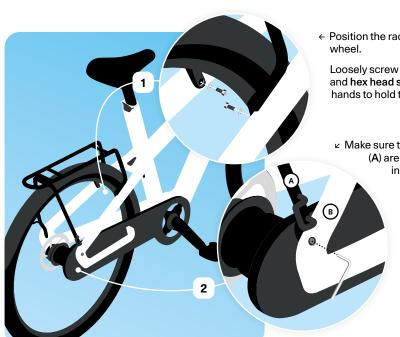
Compatible with **VanMoof A5**. Please read this guide carefully.



## In the box



## Instructions

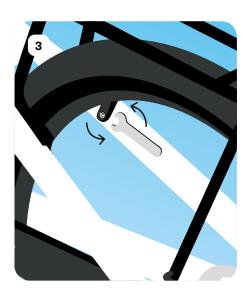


← Position the rack over the rear

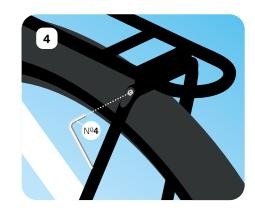
Loosely screw the two washers and hex head screws with your hands to hold the rack in place.

∠ Make sure that the rack stays (A) are positioned on the inside of the rear dropouts (B).

> Tighten the two socket head screws using Allen key Nº4.



↑ Fully tighten the two hex head screws using the wrench.



↑ Tighten the rack stay screws using Allen kev Nº4.



Make sure all screws are tightened properly. The recommended torque is 4Nm.

### WARRANTY USA

Warranty term and what is covered: VanMoof guarantees each new VanMoof bicycle frame and new VanMoof accessory against structural defects in workmanship and materials for a period of three years from the date of delivery. This limited warranty is expressly limited to the replacement of a defective frame, defective product or defective parts, and is the consumer's sole remedy. A repair or replacement under a warranty does not extend the warranty period. This warranty does not affect any statutory rights of the consumer.

What is not covered: This limited warranty does not cover normal wear and tear, improper assembly, improper follow-up maintenance. or installation of parts or accessories by anyone other than a certified VanMoof bike specialist, without VanMoof's explicit instructions. The warranty does not apply to damage or failure due to accident, misuse. abuse, neglect, corrosion, or failure to perform maintenance or service at appropriate intervals as specified in the written instructions provided with the product, the VanMoof application, or at www.vanmoof.com. Modification of the frame or components shall void this warranty.

How to make a claim: Claims under this limited warranty must be made directly to your point of purchase. For online purchases, please contact us at +1 (855) 808 1100/usa@vanmoof.com or by logging in to your account. Original proof of purchase is required. We advise that you keep the product box, as a fee will be charged for replacement boxes.

THIS IS A FULL AND COMPLETE STATEMENT OF VANMOOF'S WARRANTY FOR THE PRODUCT. VANMOOF MAKES NO ADDITIONAL REPRESENTATIONS OR WARRANTIES WITH RESPECT TO THE PRODUCT. VANMOOF DISCLAIMS ALL OTHER EXPRESS AND IMPLIED WARRANTIES, INCLUDING BUT NOT LIMITED TO IMPLIED WARRANTIES OF FITNESS FOR A PARTICULAR PURPOSE. MERCHANGTABILITY, AND, TO THE FULLEST EXTENT PERMITTED BY LAW, ALL IMPLIED WARRANTIES PROVIDED BY STATUTE OR COMMON LAW. VANMOOF'S LIABILITY UNDER THIS WARRANTY SHALL BE NO GREATER THAN THE AMOUNT OF THE ORIGINAL PURCHASE PRICE. UNDER NO CIRCUMSTANCES, INCLUDING, BUT NOT LIMITED TO NEGLIGENCE, SHALL VANMOOF OR ANY VANMOOF DISTRIBUTOR/SELLER BE LIABLE FOR ANY DAMAGES, INCLUDING BUT NOT LIMITED TO INCIDENTAL OR CONSEQUENTIAL DAMAGES OR LOSSES, THAT RESULT FROM THE USE OF OR THE INABILITY TO USE THE VANMOOF BIKE AND/ OR ANY OTHER PRODUCTS OR MATERIALS REFERRED TO IN THIS MANUAL. APPLICABLE LAW MAY NOT ALLOW THE LIMITATION OR EXCLUSION OF LIABILITY OR CONSEQUENTIAL DAMAGES SO THE ABOVE LIMITATION OR EXCLUSION MAY NOT APPLY TO YOU.

## WARRANTY EU (excl. DE) - UK - ASIA

VanMoof guarantees each new VanMoof bicycle frame and new VanMoof accessory against defects in workmanship and materials for three years. All original components are guaranteed for a period of three years from the date of delivery. This warranty is expressly limited to the replacement of a defective frame, defective product, or defective parts and is the consumer's sole remedy. A repair or replacement under a warranty does not extend the warranty period. Claims under this warranty must be made directly to your point of purchase in your country. Proof of purchase is required. We advise you to keep your box, since replacement boxes are not covered by the warranty. If you need a replacement box, we'll send you one for an additional fee.

This warranty does not cover normal wear and tear, improper assembly or follow-up maintenance, or installation of parts or accessories. The warranty does not apply to damage or failure due to accident, misuse, abuse, neglect, corrosion, or failure to perform maintenance or service at appropriate intervals as specified in the written instructions provided with the product, the VanMoof application, or at www.vanmoof.com. Modification of the frame or components shall void this warranty VanMoof is not responsible for incidental or consequential damages. This warranty does not affect any statutory rights of the consumer.

Under no circumstances, including, but not limited to negligence, shall VanMoof or any VanMoof distributor (seller) be liable for any damages. including but not limited to special or consequential damages that result from the use of, or the inability to use, the VanMoof bike and/or any other products or materials referred to in this manual, even if VanMoof has been advised of the possibility of such damages. This disclaimer does not affect the statutory rights of the consumer.

## ♠ WARNINGS

- 1. WARNING: Read and follow all product instructions and warnings, including information on the rider manual, including the installation and care manual for this product.
- 2. WARNING: The maximum load capacity is 15 Kg. Do not exceed the bicycle manufacturer's permissible load
- 3. WARNING: The VanMoof Rear Rack is not compatible with child seats. Do not fit a child seat to the VanMoof Rear Rack.
- 4. WARNING: Check with your bicycle's manufacturer to verify proper fit, mounting points, bicycle cargo load capacity.
- 5. WARNING: This VanMoof Rear Rack is not designed for carrying anything other than panniers or rack-specific bags.
- 6. WARNING: Do not modify, disassemble or otherwise tamper with the VanMoof Rear Rack in any way.
- 7. WARNING: The VanMoof Rear Racks are not suitable for towing trailers of any sort.
- 8. WARNING: The bicycle may behave differently (particularly with regard to steering and braking) when the VanMoof Rear Rack is loaded. Use caution while driving
- 9. WARNING: Position reflectors and lights so that they are not obstructed when the VanMoof Rear Rack is loaded.
- 10. WARNING: Make sure your load is evenly balanced and secure before every ride (i.e. no loose straps to get caught in the wheels).
- 11. WARNING: Do not carry your pets or children on the rear carrier. It may lead to serious injury.

## FAILURE TO COMPLY WITH THESE WARNINGS MAY LEAD TO SERIOUS INJURY OR DEATH.

## **Ongoing Maintenance:**

Improper installation of screws may lead to product failure, causing serious injury. Do not exceed specified torque values. Periodically inspect screws and retighten if required.

Frequently check to make sure that all the carrier hardware is properly torqued per these instructions. Check to make sure that the carrier mounting screws are properly tightened and secure the VanMoof Rear Rack to the bicycle frame. Periodically check for any signs of cracking or failure and discontinue use if the rack is damaged.

## Compatibility:

The VanMoof A5 Rear Rack is compatible with 24" x 2.0" (50/507) wheel size and tires. Compatible with VanMoof Small Pannier Bag.

Model name: VTCA-003

VanMoof Netherlands B.V & MA Micro Netherlands B.V. Nieuwe Looiersdwarsstraat 9, 1017 TZ Amsterdam, Netherlands